

## SUMMARY SECTION

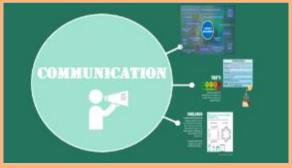






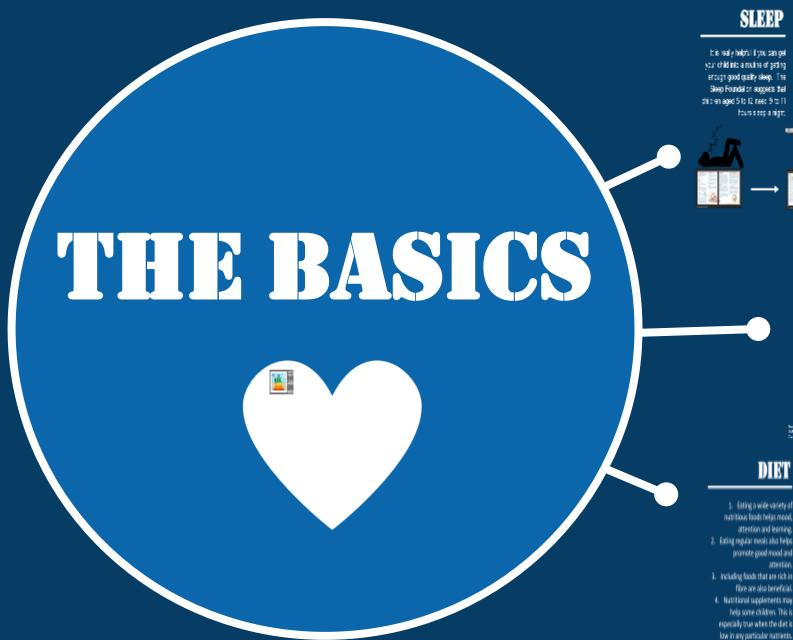












#### SLEEP

It is really helpful if you can get your child into a routine of getting. enough good quality sleep. The Sleep Foundation suggests that chicken aged 5 to 12 need 9 to 11 hours aleep a night,













Children these days don't do nearly as much exercise as you did when you were a child. This is a shame - not just for their physical heath, but also for their mental health too. Children should be doing half an hour of really energetic activity every. single day.

EXERCISE





1. Eating a wide variety of nutritious foods helps mood, attention and learning 2. Eating regular meals also helps promote good mood and attention

3. Including foods that are rich in fibre are also beneficial. 4. Nutritional supplements may help some children. This is especially true when the diet is



## SLEEP

It is really helpful if you can get your child into a routine of getting enough good quality sleep. The Sleep Foundation suggests that children aged 5 to 12 need 9 to 11 hours sleep a night.



#### THE IMPORTANCE OF SLEEP

Sleep is essential to support children's development. Well rested children are more able to meet their full potential in every aspect of their lives. Listed below are just a few of the symptoms of sleep deprivation in children:


- Growth or hormone Issues
- Concentration difficulties.
- \* Mental health issues
- \* Lowering of the immune system
- \* Hyperactivity
- \* Weight gain
- \* Behavioural issues
- Difficulty remembering things

Parents who are disturbed by their childs poor sleep patterns are also likely to suffer from sleep deprivation. A well-rested household usually makes for a happier home.

#### SLEEP CYCLES

At night time we experience different levels of sleep and we sleep in cycles. REM and Non-REM sleep are different stages but both essential to keep us healthy. The diagram shows an example of how these cycles occur. We get our deep sleep towards the beginning of the night and our lighter sleep in the early hours of the morning.

After each sleep cycle (usually around 90 minutes, though less in infants) we come to a point of partial awakening.



If everything is as it was when we fell asleep then we may just roll over and carry on sleeping. If anything has changed however... that's when we wake upl This is why it is important that a child's sleep conditions remain the same through the right. A child who needs rocking to sleep is highly likely to wake up after each sleep cycle and need a parent to rock them back to sleep. Likewise a child who has learned to fall asleep watching a lullaby show is likely to need this condition back in place to be able to nod back off.

#### THE STAGES OF SLEEP ARE AS FOLLOWS:

#### \* Non-REM Sleep

Stage 1 - a very light sleep, where your child will be easily woken. If you've ever tried tip toeing out of their bedroom and they've woken up then this is why - they were in a very light sleep.

Stage 2 – still quite a light sleep but the body is preparing for the deep sleep that is about to come. Your child will be more relaxed now and if you are trying to sneak out of their bedroom then this is a good time to make your exit!

Stage 3 – this is a very deep sleep. The body needs this sleep so that repair can take place. Your child will be difficult to wake when they are in this stage.

#### \* REM sleep

REM sleep, or rapid eye movement sleep as you may hear it referred to, is when dreams occur. It is vital for mental and emotional development. Our brains can become very active during REM sleep yet our bodies are relaxed.



#### CIRCADIAN RHYTHM

#### - what it is and what it does

We all have an internal body clock, sometimes referred to as a circadian rhythm. Our body clocks take their cue from light and dark, which can be confusing for some children when in winter we spend much of our time in darkness. It is important that we strengthen our children's body clocks so that they develop a regular sleep and wake up time. Putting them to bed at the same time each night will help, as will waking them at the same time each morning – even at the weekend! Sometimes children's body clocks can go off track, for example when changing the clocks from winter time to summer time. If bedtime has crept backwards you need to gradually reset your child's body clock by bringing it forwards by 15 minutes every three nights until you reach the desired time.

#### MELATONIN

Melatonin is a hormone that occurs naturally in our bodies when it gets dark. It is produced at night time to help us go to sleep. This is why it is a good idea to put your child to bed in a dark environment and to dim the lights in the run up to bedtime. Melatonin production is interfered with by screen activities for example watching television or playing on a computer. The light from the screens will stop the melatonin being produced as effectively therefore it is best to avoid these activities in the hour leading up to bedtime.

Some children, particularly those on the autistic spectrum, are prescribed melatonin to help with their sleep issues. Good sleep hygiene should still be maintained as the melatonin will not work as effectively if your child is not comfortable, relaxed and in an appropriate bedroom environment.

#### HOW MUCH SLEEP IS NEEDED?

Sleep needs change as children get older. Most three year olds will need around 12 hours of sleep and will be starting to drop their daytime nap. Naps in the daytime do help pre-school children to avoid becoming over-tired. Ironically an over-tired toddler is harder to get to sleep than a well-rested youngster. Naps in pre-school children should be encouraged and scheduled so that they aren't too close to bedtime.

Children around the age of four to six years old need between 10.5 and 11.5 hours of sleep on average. And as they move through school they are likely to need around 10 hours each night. Teenagers' sleep needs will be addressed later in the guide – they need around eight to nine hours but often get much less than this.

It's important to remember if your child sleeps less or more than the average it's not always an issue!

#### GOOD SLEEP ROUTINES

Everybody can benefit from having a good sleep routine even grown—ups! A good sleep routine needs to be planned well in advance. Consistency and firmness are also key.

Firstly you need to consider what time bedtime will be and then work backwards, planning the hour leading up to it in some detail. If your child isn't settling until late you may need to gradually move their bedtime as previously described, the routine will need to be gradually moved too.



Here are some tips for devising the ideal bedtime routine:

- \* Make sure bedtime
  is realistic, if your
  child isn't falling
  asleep until 11pm
  there is no point
  starting a routine at 6pm
- Turn all screens off in the hour before bedtime
- Dim the lights, close the curtains if needs be and create some darkness to help to promote the melatonin (sleep hormone) production
- Offer quiet activities that are motivating to your child. Fine motor skill activities are perfect to aid relaxation eg jigsaws, colouring in, threading, building with bricks etc.
- Consider introducing supper time. Stow releasing carbohydrates are great for keeping little tunnines full. Dairy products are also very calming at night time. Avoid anything sugar loaded or containing caffeine.
- Baths are great if your child finds them relaxing. If however they are fearful of them or get over-excited they may not help in the bedtime routine. Ideally a bath should take place 30 minutes before bedtime as this aids relaxation by increasing the body temperature. It is the slow decrease in body temperature that helps us to feel more relaxed and nod off more easily.
- Get ready for bed in the same order for example, pyjamas on, tooth brushing, toilet
- Once in bed spend some time reading a bedtime story with your child
- Give hugs and kisses and tell your child 'it's night time, go to sleep'
- Wake them up at the same time each morning to help to strengthen their body clock

#### COMMON SLEEP PROBLEMS

#### \* Self-settling

The biggest difficulty is often that children can't settle themselves to sleep at the start of the night. Some children need a parent in bed with them or rocked in a pushchair or even driving around in a car to be able to fall asleep. Once they come up through the sleep cycle to a point of a partial awakening and they find the conditions have changed they need attention. Teaching children to soothe themselves to sleep can be done gently and gradually.

#### \* Changes in Routine

When routine is changed it can impact on sleep issues. Christmas for example is a wonderful time of the

year but in January many families are still struggling to get their children to sleep. Sticking to routine as much as possible is helpful and will ensure your child feels secure.

#### \* Feeling Hungry or Thirsty

Adding in a supper time can help with the hunger pangs at night. If a child is thirsty then offer them water. Diet is important and what is consumed during the day can impact on sleep. It is best to avoid anything sugar loaded during the evening such as biscuits and cakes. Caffeine is a stimulant so fea, coffee, cola and even hot chocolate are best avoided in the run up to bedtime. Good choices are anything calcium based such as yoghurt, fromage frais or a glass of milk. Porridge is a great supper time snack or even a bariana smoothie.

#### \* Discomfort

The bed needs to have a supportive mattress. This is particularly important for growing children. An unsupportive bed can result in aches and pains leading to problems in adulthood. According to BackCare, youngsters need a supportive bed as much as, if not more than an adult. Their research found that an increasing number of teens and even younger children are suffering back problems.

Some children may be uncomfortable due to medical conditions for example children with eczema may find it hard to get comfortable at night time. Youngsters who are unwell or teething may also have issues getting comfortable which will impact on their sleep.

Common colds can make children feel uncomfortable and disrupt sleep patterns. A child who has recently had a hospital admission may also find their sleep

is disrupted. This can be due to discomfort but can also be caused by a change in environment.

#### \* Fear/Anxiety

Some children may genuinely be fearful of the dark. Stories normalising this fear can be helpful and there are lots of lovely ones available. Children may also want a parent with them during the night. Some children take comfort from having a parent's T-shirt over their pillowcase so that they have their familiar scent close by. Where fear or anxiety is severe it may be necessary to seek advice from your GP to see if more specialist support is required.

#### \* Night Time Wetting

Bed wetting is common in children. The likelihood of it occurring decreases as a child gets older. Maintaining a consistent approach is useful and if your child does wet the bed try to change them in a dimity lit environment with as little interaction as possible. If you are concerned about bed wetting you can seek advice from your health visitor or school nurse.

#### \* Sensory Issues

Sometimes children have sensory issues that impact on their night time sleep. For example if your child is very noise sensitive during the day they are likely to be the same at night time. This means that the central heating clicking on for example could wake them very easily. Some find that white or pink noise or even music can help with this issue. Children need consistency so make sure the same conditions are used throughout the night. Likewise some children are very touch sensitive and do not want to be covered at night time. This can result in them becoming too cold and waking in the early hours as a result.

#### NIGHT TERRORS AND NIGHTMARES

Night terrors and nightmares often get confused. Here are our tips on telling them apart and how to handle them:

#### Night Terrors

- \* Usually happen shortly after going to sleep
- Your child will appear to be terrified but is actually asleep
- \* Your child won't take comfort from you

#### What to do:

- Wait for the terror to pass and then settle them back to sleep
- When these are regular try rousing your child 10 minutes before they usually happen for two weeks to break the cycle
- Children usually grow out of night terrors, if you are concerned consult your GP

#### Nightmares

- \* Are bad dreams that children wake from
- \* Your child will take comfort from you

#### What to do:

- \* Reassure them that It was a dream
- Don't reinforce the nightmare there is no need to look under beds for monsters as they don't exist remember!



#### CREATING THE PERFECT SLEEP ENVIRONMENT

A restful bedroom environment is important when addressing sleep. We all fall to sleep more easily when we are in a comfortable environment. Here are some top tips to help you create a restful bedroom:

- \* Make sure the room is well aired
- ★ The temperature should be around 16-20 degrees Celsius
- Choose suitable curtains to darken the environment. Blackout blinds can be particularly helpful in the summer months
- Avoid over stimulating colours in the bedroom such as bright red. Try calming colours such as neutrals and pastel shades
- A quiet room can encourage better sleep. Check what noises can be heard from your childs room
- Eliminate electronic devices from the bedroom. If this isn't possible, try to separate areas of the bedroom for sleep and play. It's important that children and teens know that the bed is a place for rest
- \* Freshly laundered bedding is important
- Cover over toys if they are causing a distraction at night or zone off the room so that they are out of sight
- Check whether the mattress and the pillows are comfortable
- Are there any posters that may appear to be frightening when the lights are off?
- \* Move the bed away from the radiator

As children get older you can involve them in planning their bedroom design so that they have ownership of it.

#### BEDS AND MATTRESSES

The age at which a child is ready to move out of a cot into a bed varies but is generally between 18 months and three years. A cot bed or smaller-scale starter bed may help initially to make the transition to a single bed.

#### \* Bunk beds

Make sure you ensure your bunk bed is safe - there are safety standards (8S EN747) and regulations (entrapment hazards) in place which manufacturers and retailers should comply with. Check the bunk is thoroughly stable; that there are two guard ralls on the upper bunk (\*even if it's going to be against a wall); any ladder must be firmly secured; and catches and fixings are not accessible or prominent enough for small fingers to fiddle with. Children under six years are not advised to use the top bunk.

★ How often should I change a child's mattress?

Parents should aim to change the child's bed and/or mattress at significant growth periods. This may require several bed changes – for example a teenager who's suddenly shot up to 6ft plus needs a bed that will enable his feet to stay on the mattress and not hang over the end! The right mattress is vital as it must provide the correct support for growing bones and muscles. That means sufficient support to hold the spine in correct alignment and sufficient comfort layers to cradle the body's contours.



#### TEENS AND SLEEP

In the modern world everything is 24/7 and there are far more entertaining things to do than sleep when you are a teenager. Many teens enjoy spending their evenings gaming, surfing the net or on social media sites and quite often these activities can run well into the night.

Teens do tend to feel more alert later in the evening and more tired in the morning as a result of changes in their biological clocks.

Try to share with your teen why sleep is important. A good night's sleep can help them to:

- \* Have spot-free skin
- \* Maintain a healthy weight
- \* Grow
- \* Have more energy
- \* Remember Information for exams
- Concentrate at school, leading to them getting a better Job and more money

Some general tips to share with your teens include:

- Avoiding energy drinks in the evening and anything that is sugar-loaded or full of caffeine
- Doing the same things at the same time each night can help to promote better sleep
- Turning off gaming equipment and screens an hour before bedtime can make falling to sleep much easier
- Checking whether the bed is comfortable, if not you may need to invest in a new one. Teens should be encouraged to try different mattresses to select one that they find comfortable
- Exercising regularly, three times weekly can help with sleep problems
- Decluttering the bedroom can help. It's hard to switch off when you are sleeping in a messy environment
- Try zoning areas of the bedroom for school work, play and sleep



## 8 Steps to Sound Sleep

- 1. Outside play, noise, rough and tumble A short period where your child can work off some energy through physical play.
- 2. Mealtime
- 3. TV and quiet play This should not be a device such as iPad/phone/gaming if there is less than 2 hours till child's bedtime.
- 4. End play and share some quiet time This may be an opportunity for your child to share any concerns or things 'on their mind'. Try and keep this time as calm as possible, but if your child tends to choose bedtime as their usual time to try and talk to you, then creating an alternative opportunity to 'share & catch up' might alleviate later bedtime difficulties.
- 5. Final drink and snack
- 6. Bath, teeth, toilet and pyjamas
- 7. Story, magazine, comics, collector cards, catalogues This can be a time to share a story with your child, or your child can do this independently. Alternatively, you could consider a short period sharing a book together and then your child could have 10/15 minutes alone.
- 8. Lights out

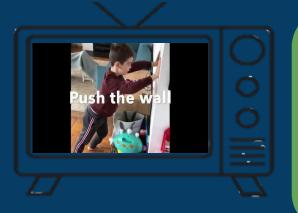


## EXERCISE

Children these days don't do nearly as much exercise as you did when you were a child. This is a shame – not just for their physical heath, but also for their mental health too. Children should be doing half an hour of really energetic activity every single day.

GoNoodle gets kids moving with short interactive activities.





Obstacle courses provide great regulating sensory experiences.

Encourage your child to carry objects to make the obstacle course. Try to include things that will allow your child to crawl and have different body positions.

Cosmic Kids Yoga includes simple yoga poses which are fun and regulating, and can be completed by you and your child together.



## DIET

- 1. Eating a wide variety of nutritious foods helps mood, attention and learning.
- 2. Eating regular meals also helps promote good mood and attention.
- 3. Including foods that are rich in fibre are also beneficial.
- 4. Nutritional supplements may help some children. This is especially true when the diet is low in any particular nutrients.

The Eatwell Guide shows how much of what we eat overall should come from each food group to achieve a healthy, balanced diet.





## Maslow's Hierarchy of Needs Self-actualization Esteem Love/Belonging Safety **Physiological**

## Hierarchy of Needs?

Maslow's Hierarchy of Needs developed by Abraham Maslow argues that humans have different levels of needs. The needs are tiered as displayed in the image. At the base of the pyramid are basic human needs (food, water, clothing, etc.), and at the top is self-actualization (the finding of purpose). Each intermediary level builds upon the level below it. In other words, in order for a child's safety and security needs to be met, their basic human needs need to first have been met. Once basic human needs are met, then relationship needs should be met, then once relationship needs are met, then achievement needs can be met, and finally once all other needs are met, then the need

# POSITVE PARENTING



#### Boundaries



Structure & Routines

#### PREDICTABILITY

When the world is unpredictable and confusing there is a lot of uncertainty which can lead to armiety.

Many children have a need to centrel activity and interaction around them. To help deal with this insecurity and enricity, we have to decrease the uncertainty in their laws.



### REWARDS & CONSEQUENCES

Onlidren need to learn that being good teels good. They do this by having less of chances to do well and getting reversed for it. You can help with this by gleing reverse for the behaviours that you want to see in your children.

#### ASSAULT CYCLE

One recognised method of identifying actions that can lead to the length pleasablous is the Passaut Cycle\*. Learning and understanding the phases of the currer will hab you to identify the paterns of each ring between our and assist your thinch recogning appropriately. We the on the paterns of each ring between about a processed threat, the intensity finds and excellation. The method and response to the threat is cycled in mature, each one sepociated with terrational, physical and opphysiological responsess.

and in open	Mary Service			***	Marin Spring
to continue risigne and a second and a secon	THE RESERVE OF THE PARTY OF THE	The second secon	Fig. Special of an annual field of the control of t	Total Marini	Sed with bound?  The sed of the s





**Boundaries** 



Structure & Routines

## PREDICTABILITY

When the world is unpredictable and confusing there is a lot of uncertainty which can lead to anxiety.

Many children have a need to control activity and interaction around them. To help deal with this insecurity and anxiety, we have to decrease the uncertainty in their lives.

## How can I set boundaries?

All children need love, guidance and to have rules and boundaries. Rules and boundaries help families to understand how to behave towards each other, and what's OK and not OK. But the best way to go about this will vary based on your child's age and stage of development. All children are different and develop and reach milestones at different rates.



#### Top tips...

#### for all ages



- Keep guidance simple and consistent.
- If your child is behaving in a way you don't want them to, clearly explain what you want them to do instead.
- Be available and make time so your child will come to you when they feel something is wrong or they are upset.
- Keep talking and listening to your child even if at times it feels like a challenge. Start listening from a very early age and set a pattern for life.
- Review family rules as your child gets older and recognise the different needs of children living at home. For example, you shouldn't expect the same from your 12 year-old as you would from your four year-old.
- Get support from friends and try any good ideas they have found helpful.
- If you are struggling and things are getting out of hand, get advice from your GP, a health visitor, or your child's teacher.

#### for babies - toddlers



- Introduce boundaries from an early age.
- Sympathise with how your child may be feeling – for example, saying "I know you are frustrated", if your child is struggling to do something.
- Share your own feelings if you find it helps to relieve your stress – for example, "I know you're tired but I'm tired too".
- Try to avoid using orders and ultimatums.

#### for school age - teenagers



- Be willing and give your child chances to show they can be trusted.
- Avoid criticism wherever possible. If your child has done something wrong, explain that it is the action and not them that you're unhappy with.
- Try to avoid getting trapped in petty arguments, there are rarely any winners!
- Consider ways to negotiate or offer choices as your child gets older.

Build structure into your daily routine: The more structured and predictable the daily routine is, the less uncertainty there is for the child.

## **Structure & Routine**



#### **Using Alarms**

Set different alarms throughout the day. Keep the same ones every day to create a routine. You can use different songs to mark different points in the day. Eg. start the morning routine with a good morning song.

## Using a Visual Schedule





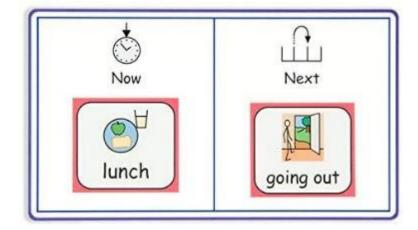












If possible, provide visual timetables (pictures or text) so children can see what is coming up next and what they are doing now. This gives order to their day. These visuals provide a path to follow. It lets them know what to expect and when to expect it. This alone can reduce anxiety.

# Transitioning between Tasks

- 1. Some children can have difficulty switching their brain activity between different tasks.
- 2. They do much better if they have warnings or reminders when one activity is ending and another is beginning, especially if the current activity is a favourite activity.
- 3. To ease transition difficulties try to ensure that the child always knows what will be coming up next, e.g. watch TV, then bath.
- 4. Use timers if it helps.
- 5. This way their brain is prepared for what is coming up next, and the reminders help bridge the transition. This is particularly useful for limiting time spent on devices there are some apps available that allow you to control this from your phone, e.g. screen time.



## **Keeping Your Cool**

It's important to find ways to relieve your stress and manage your anger. Lots of things, not only your child's behaviour, can make us feel stressed – from family relationships to managing a work-life balance, health, housing, unemployment and much more. You want to be the best parent you can but being stressed is stressful!



When stress takes over, it can make you lose your temper and say or do things you later regret. You might find yourself saying something hurtful or smacking your child; and living in a stressful home can also impact on your child's feelings and healthy development. But you can avoid this by managing stress and anger.

#### · Accept support

This may be from your family, a friend or by using online forums. Knowing that there are other parents in the same situation can be a great encouragement.

#### · Make time for yourself

This may involve doing things like exercising or listening to music. Treats can be as simple as a long soak in the bath, watching a DVD or going for a walk. If you live with a partner, agree a way to make sure you both get time off.

#### · Get help

This is a positive step to take and not a sign of weakness. If you're feeling stressed and anxious all the time seek some outside advice. A range of difficulties may get in the way of being a parent and it's important to get help. Talk to your GP or health visitor, or the helpline.

#### Be as prepared as possible

All children will be stressful at times so consider ways of dealing with this in advance. For example, if your child gets bored and irritable on long journeys, or waiting for things like doctor's appointments, take a couple of books or activities to keep them busy.

#### Don't overlook success

If you have coped well with something difficult, be proud of what you've achieved. Celebrate your children's successes too.

#### Look after yourself

Being a parent is so important, and while it's common to feel less needed as children get older, or to feel more like a taxi driver or cleaner, you are the person your child will look to for help. Finding time for yourself is something you shouldn't overlook or feel guilty about. It may take planning but having a break can help you to be the best parent you can be.



#### Top Tip 3 Top Tip 1 Top Tip 2 Get the behaviour Give the reward as Give rewards for before you give behaviours that the reward you want to see more of Give your child lots of clear, specific Top Tip 5 praise at the same Make the reward time as giving the Stick to your the right size for promises the behaviour

# REWARDS & CONSEQUENCES

Children need to learn that being good feels good. They do this by having lots of chances to do well and getting rewarded for it. You can help with this by giving rewards for the behaviours that you want to see in your children.

## Top Tip 1

Give rewards for behaviours that you want to see more of

Top Tip 2

Give the reward as soon as possible

Top Tip 3

Get the behaviour before you give the reward

## Top Tip 4

Make the reward the right size for the behaviour

Top Tip 5

Stick to your promises

Top Tip 6

Give your child lots of clear, specific praise at the same time as giving the reward





- Star charts work particularly well for children aged 4 – 12 years old
- Choose the behaviour that you want to see more of
- Choose the reward
- Choose how many stars your child must earn before they get the reward
- Make sure the first few stars come particularly fast
- Make sure that what you are asking is manageable
- Get your child involved
- Never mark up failures on a star chart
- Leave days and dates off the chart

Getting to stay up half an hour later

## Some Ideas for Simple Rewards...

Painting your child's nails

Getting to choose what sort of take-away to order

Watching a favourite cartoon

Having a friend around to stay over

A trip to the park

Half an hour on the PlayStation

A magazine A small toy (e.g. something from a pound shop

## ASSAULT CYCLE

One recognised method of identifying actions that can lead to challenging behaviours is the 'Assault Cycle'. Learning and understanding the phases of the curve will help you to identify the patterns of escalating behaviour and assist your child to respond appropriately. As the child becomes increasingly stressed about a perceived threat, the intensity of their emotions escalates. Their reaction and response to the threat is cyclical in nature, each one associated with behavioural, physical and psychological responses.

What you might see:	What you might see:	What you might see:	What you might see:	What you might see:	What you might see:
An obvious 'quick' trigger such as a word or an action.  A 'slow-burning' trigger such as tiredness or hunger.  Nothing – Sometimes you just don't see a clear trigger.  You need to be aware of what the very first signs of any triggers are; changes in activity, tone of voice etc.  Not able to understand or communicate emotions Frustration Anger Worry Confusion Not sure how to solve a problem	There are likely to be more obvious behaviours increasing throughout this phase.  Throughout the cycle, what you see will be very individual.  Some children show this by the volume of their speech increasing, or repetitive behaviours such as tapping, being more argumentative, or a whole range of changes in their behaviour.  One thing to keep in mind is that some children may be increasingly quiet or withdrawn.  Not feeling able communicate emotions Frustration Worry Confusion Not sure how	'Explosive' behaviours, aggressive behaviours, hitting, shouting, pushing, pulling, threatening, crying, running, hiding.  Signs that the 'emotional brain' is in control, such as impulsive actions and speech, and speech that may not make as much sense due to the nature of the emotional outburst.  • Feeling like they can't trust anyone • Extreme anger or frustration • Threatened by the situation • Feeling people are against them • Feeling unsafe	The intensity of behaviours are starting to reduce.  Signs that the 'thinking brain' is in control such as speech becoming more logical, actions appearing to be more controlled, and physical signs of becoming more relaxed such as shoulders dropping or breathing becoming slower.  • Starting to feel safe • Becoming more aware of things or the people around them	Crying, negative speech, very quiet, being tired, falling asleep.  • Awareness of their actions • Shame • Guilt	Back to their 'normal'.  Able to chat and have a conversation either about what has happened or about other things.  They may get more animated when talking about the triggers, but they are able to control those and they are not above their baseline.  • Accepted • Encouraged • Positive
	to solve a problem	• Word	ds in <b>bold</b> are feelings t I	he child might be feeling I	g during each phase I

The 7 Confident Thoughts

'The 7 Confident Thoughts' are the building blocks of self-assurance and self-confidence. People who can think in this way will be more ready to cope with and manage any changes that may arise.

The world is pretty safe

I can cope with most things

Bad things don't happen often

Bad things don't often pop up out of the blue

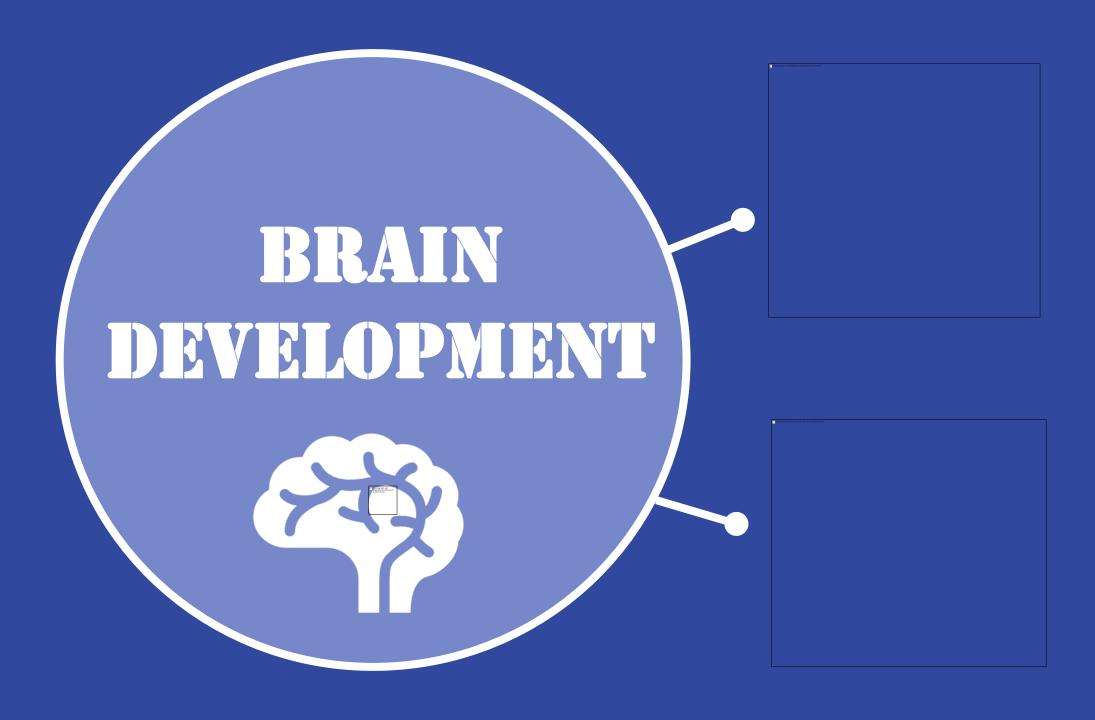
I have some control in my life

People are generally pretty nice

Other people respect me

Happy, confident children are those who have a feeling that the world is safe, that they can cope with most things, that they have some control over their lives and that people are generally nice.

Children who feel that the world is fraught with danger or that they cannot cope (even if they actually can) are prone to anxiety and other mental health problems. So they need to start developing the belief that the world is safe and that they can cope with whatever life throws at them. In order to do this we should teach them about how our thoughts have a huge impact on our feelings and behaviours.



# Understanding your child's needs

Children's needs and behaviours change as they get older, and understanding these needs will help you better understand your child.



#### 1. Babie

Babies behave as they do to get their needs met. For example, when they cry they're trying to tell you that they need something – maybe they're hungry, need their nappy changed or feel tired.

Older babies may show what appears like a 'stubborn streak' – spitting out food or wriggling away from a nappy change. All they are doing is trying to express their likes and dislikes in the only way they can.

When you're stressed you may feel your baby is being "deliberately naughty" or trying to provoke you. This is not possible. Remember you should never shout, scream, hit, shake or smack a baby.

#### 2 Toddlers

All toddlers test limits and have tantrums. Research shows that a child's brain is still developing during this period so there are limits to how much they're able to control their emotions. Remember that behaviour in toddlers which is often seen as naughty is actually quite normal and part of growing up.

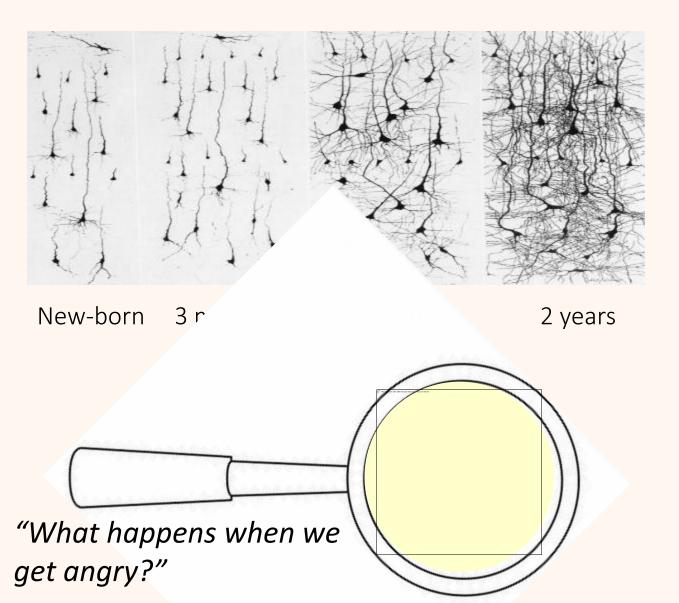
#### 3. School age

School age children are constantly learning and exploring their world. They may have lots of questions as they start to form their own views on issues. As they move towards being more independent they may seem to push boundaries and become more challenging, a necessary part of growing up.

#### 4. Teenager

As children continue to develop their own identities in their teenage years, they might become more challenging – sometimes seeming "moody" or withdrawn or not as talkative and open as their parents would like. They might be more inclined to disagree with their parents, or choose different views. Friends (and celebrities) will become a bigger influence and your child may not always do what you would like.

## Growing a Brain





Source: Dr Daniel Siegel presenting a Hand Model of the Brain









#### REPTILIAN

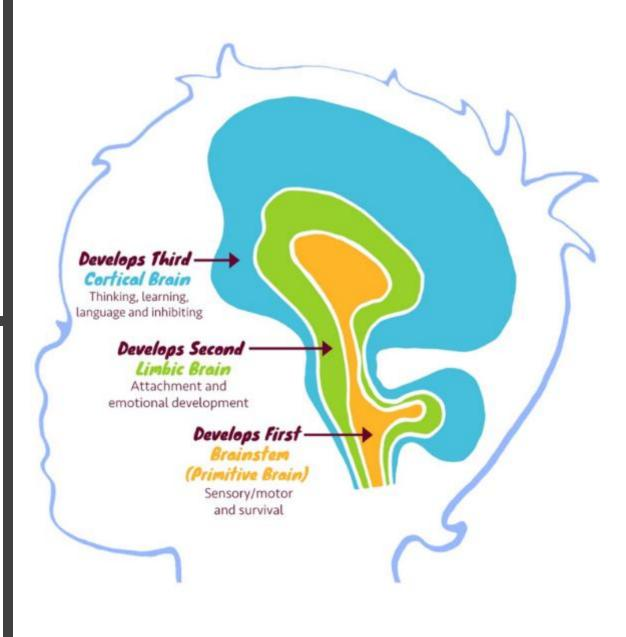
This is the deepest and most ancient part of the human brain. It has largely been unchanged by evolution and is responsible for activating all instinctual survival related behaviour e.g. breathing, hunger, temperature regulation, the fight/flight/flee response etc.

#### MAMMALIAN

Also known as the emotional brain or limbic system. This triggers strong emotions that need to be managed well by the rational brain. It is where our emotions are 'felt' or 'processed' in the brain.

#### RATIONAL

The higher brain is also known as the neocortex. It is the newest part of our brain and is about 85% of the total mass. Its responsible for such things as creativity, imagination, problem solving, reflections, self-awareness, empathy.



## **TRIGGER**



## Thoughts

"I'm not good enough"
"No-body likes me"



## Behaviour

Avoidance, withdrawel, aggression




## Feelings



Body

sweating, faint, fast heart rate



#### PLAY

Other red to head mospher and playes their development is influenced through the exploration. If it is, problem-solving and language expression which occurs during play

Flay nour thesevery aspect of children's esvelopment - trioms the foundation of the ectus, social, physics, and of litter in being ready for school and











physicides...

#### Dest presents actually yarroll timp drift annother,

- hypeFesseradkapsed heusendatys/sharendin individuals. widtherite Teledoppole Byroand transplantant elithers, or it by the
- Trive time may be seen sportnernage in your driefs reference and any range to confi
- or tenforceiro. Adjourned by the reason by wing blate Prescribes to a frigitations.

Giving your child ten minutes of your undvided attention every day



#### Table and Smyly page Abjacoblikate vertebateren de Intra

- menoralise with team. Terter reter minte, premise il pra unifolie diretto.
- to the lot, greede the notification by new ) production, business afternoons
- · Austriantis allegate discussiblissing agrantic
- Application definition and processing state of the position grant conjugate of the position grant conjugate of the position. in reflections atomic terms of the time.
- whete sudget species see. The were conductive grade an epide backs. hystological state, or flected one, a alaudhaysess, et 1. fetteres disets South all, do so may begin a
- and artistrated your literative engineer Institute Partenties in temperatur
- · Bracker form no contrarger a phone Act year above depicts in table, must be making and many withfree, sens the anythere larger to special residence

#### PRAISE

Preise nurtures your child's confidence and sense of self. By using praise, you're showing your shild have to think and talk positively about thereselves. You're helping your child learn have to recognise when they do well and feel aroud of thereselves.



## PLAY

Children need the freedom to explore and play as their development is influenced through the exploration, thinking, problemsolving and language expression which occurs during play.

Play nourishes every aspect of children's development – it forms the foundation of intellectual, social, physical, and emotional skills. These skills appare children in being ready of and their future lives.

Click link for parent/carer guide to play...

Click link for more play activities...

Additional Activities

#### Top five tips:



- Show your child you're interested in what they like. Think of enjoyable activities you can do together.
- Think of times when you have seen a positive change in your child's behaviour and anything you could learn from that experience.
- Ask your child for their views and be willing to listen. This can help you to see things from their view.

- Don't give up or be too hard on yourself if things don't immediately change. Focus on small steps and achievable goals.
- Be prepared to compromise and admit you're wrong.



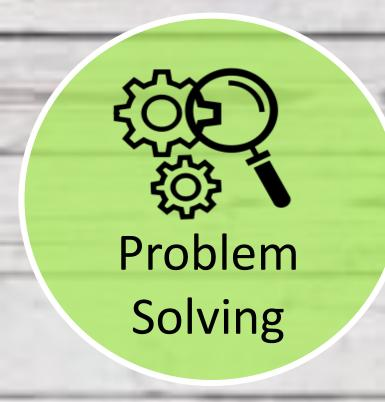




- Face painting using feathers
- Hand massage
- Mirrors (to make eye contact) or looking at one another through glass
- Dark tent with sensory objects
- Blanket wrapping
- Special diary of things they've done
- Sensory bottles (lava lamps etc.)
- Inviting a friend to a special party
- Making their own treasure box
- Badge making
- Bubbles
- Temporary tattoos and nail painting (with permission)
- Invisible string which will always link you together
- Making a transitional object
- Making jewellery
- "Relax Kids" books and CDs of meditation
- Drawing around the child or around their hands
- Peer massage on each other's back (children need to ask permission before they touch another)
- Memory boxes
- Looking after special objects such as a bear or a doll
- Worry dolls (Silly Billy by Anthony Browne) or worry bags (A Huge Bag of Worries by Virginia Ironside)
- Feelings tree



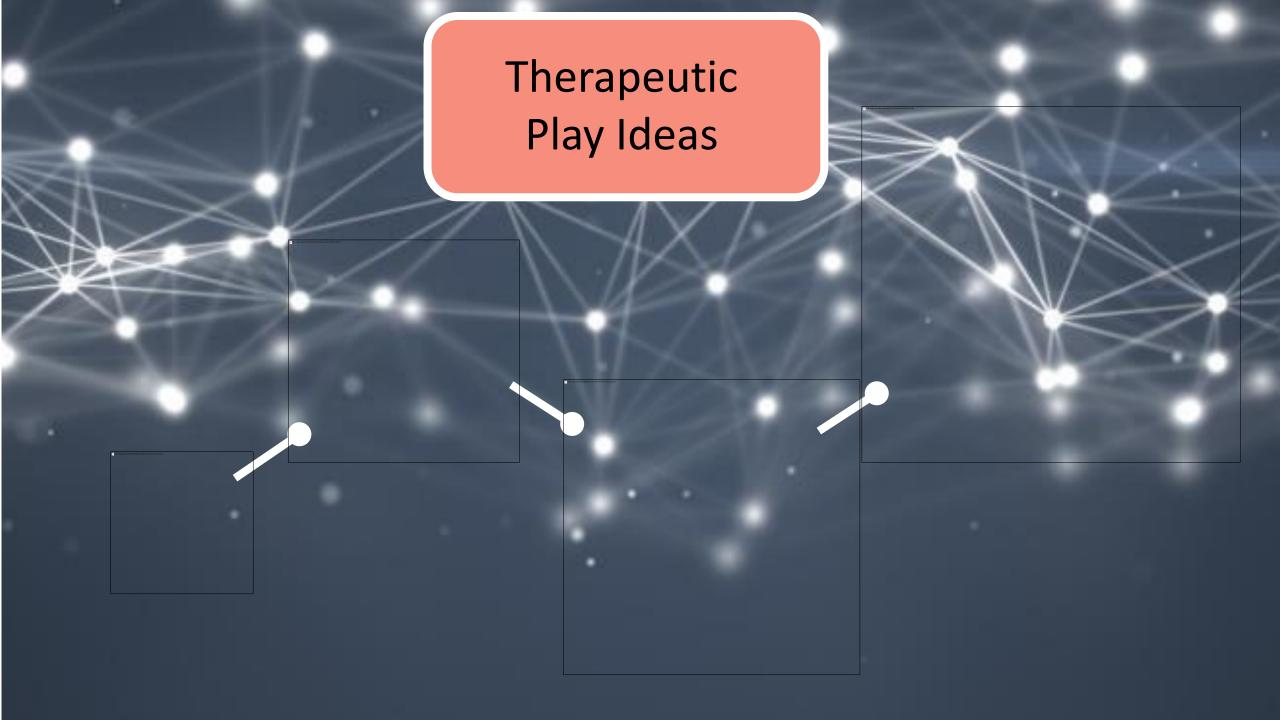
- Sharing stories and walking through a story together
- Cooking, possibly with no recipe
- Gardening
- Construction such as Lego with no instructions.
- Taking things apart e.g. old electrical items
- Painting a picture together
- Messy play e.g. gloop, shaving foam, flour, glitter, spaghetti hoops, jelly, snow (cornflour and conditioner), moon sand, sand mousse (sand, water and bubble bath) mud pies, shredded paper, saucer of milk with drops of food colouring then add washing up liquid.
- Using puppets
- Sand trays
- Small world play
- The Shape Game, doodles, consequences, modelling clay then passing it on for next person to continue.
- Feely bag
- Treasure chest.
- Building dens
- Dressing up box



- Using musical instruments to act out feelings
- Construction with a challenge in mind e.g. make something with four wheels or a tall tower
- Categorising and sorting e.g. find different things that are the same colour, different ways to get into groups
- Treasure hunt/ scavenger hunt
- Sand tray relating it to feelings
- Talking about characters from books and exploring their emotional landscape.
- Dancing/painting to different types of music
- Puppet scenarios to address issues
- Water play with problem solving e.g. how can I move the water/fill the bucket?
- Board games or strategy games such as chess where the children have to think ahead
- Computer games with decisions to make (Scratch), CBeebies games such as build your own park in Bob the Builder land, Simple City.



- Misfits (you draw the head, fold the paper, pass it on and the next person draws the next body part)
- Box game (joining dots, taking turns)
- Using blindfolds to get over different obstacles
- Sitting back to back and describing something for the other child to draw
- Simon Says
- Mirroring/shadowing activities
- Tasting things with blindfolds on and discussing preferences
- Draw around a child and then stick post it notes when they achieve something
- Den building
- DT projects as a team
- Roleplay/hot seating
- Heroes why are these famous people like heroes?
- Junk modelling monsters what qualities do they have?
- Post-it note game
- What if...?





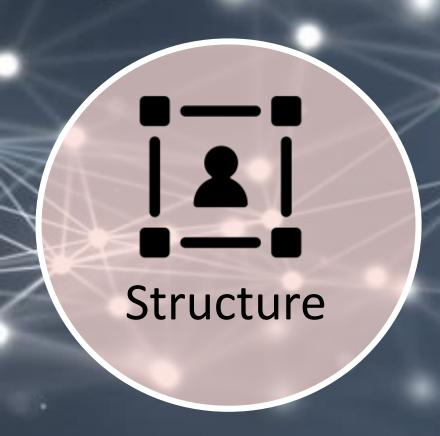
"The purpose of nurturing activities is to reinforce the message that the child is worthy of care and that adults will provide care without the child having to ask. Nurturing activities help to calm and regulate an anxious child and enhance feelings of selfworth."

- Taking care of hurts with lotion and/or sticking plasters
- Footprints or handprints with paint; requires adult to wash them later
- Help the child to relax on a bean bag and become soft and floppy. Wiggle body parts to see if they're relaxed
- Roll the child up tight in a blanket
- Place heavy pillow on child's stomach; the child has to move it only using his stomach muscles
- Draw pictures, letters or number on each others backs
- Face packs
- Feeding favourite foods with blindfolds; guess what you are eating
- Group massage in a row or circle
- Fan after an activity or use cool flannel
- Doughnut challenge; adult or peer places a doughnut over his finger. Child has to make as many bites into the doughnut as he can without making it fall off
- Arrange feathers in a child's hair; the child has to copy the same pattern in the adult's hair
- Polish fingernails
- Manicure/pedicure after soaking feet/hands in warm soapy water
- Arrange/comb hair
- Try on hats, selecting them for each other
- Describe the other person's likes and preferences
- Read each others palms
- Tell me what you will be like when you are an adult
- Using face paints make each other look as young as you can then have a "regression" party where you pretend to be babies or 5 year olds. Do appropriate play from those age groups
- Guide a blindfolded peer around an easy obstacle course



"The purpose of engaging activities is to connect with the child in a playful, positive way, to focus intently on the child, and to encourage him/her to enjoy new experiences. At all times it is important to attend to the level of the child's arousal and modulate it when needed."

- Slow motion 'Follow The Leader'
- Hand-clapping games
- Eyes closed: guess where I touched your face with a feather
- Mirroring: face each other and copy the other's facial expression or facial and body movements. For a very active child you can use slow motion. Take turns being the leader
- Stick a cotton ball on your nose with lotion; ask the child to blow it off
- Row, row, row your boat. Add the child's name at the end, e.g. Jack is such a dream
- Create a special handshake high 5, wiggle fingers, bump knuckles and use in the group
- Hide and seek; the adults make appreciative comments about the children as they look for them
- Divide into 2 teams. Have a cotton ball or crushed newspaper balls "snow fight". Players may set up a shield e.g. a pillow behind which they hide. Add more structure for over-active children
- Do the Conga to music, copying the actions of the leader
- Make life-size body/head tracings and fill in as a collage or with positive comments from the group
- Winking games: if the leader winks her left eye the others take one step to the left
- Do a job/walk somewhere, keeping a beach ball between you
- 2 person bean bag throwing/juggling
- Peanut butter and jelly (or fish and chips). Say fish and get the child to say chips in the same way, varying tone and loudness
- Foil prints: the child makes a foil impression of a part of his body and the others have to guess which part it is
- Teach the child something he doesn't know



"The purpose of structuring activities is to organise and regulate the child's experience. The adult sets limits, defines body boundaries, keeps the child safe, and helps to complete the sequence of activities."

- Place a beanbag on your head. The child has to catch it when you tilt your head.
   Then swap over
- Cotton ball blow: blow a cotton ball across a blanket to someone else
- Measure the children's heights on one of the walls
- Toilet paper bust-out: wrap the child's legs, arms or whole body with toilet paper.
  On a signal the child breaks out of the wrapping
- Activities that cycle from fast to slow where the children have to wait for a signal e.g. When the adult shouts "dinosaur" the children have to run on the spot etc.
- The group have to move together underneath a turtle shell (could be a piece of sugar paper). They have to follow adult instructions
- Cotton ball hockey or football in 2 teams
- Pop bubbles with your head/your feet/your shoulders only
- The group tries to keep a bubble in the air for as long as possible
- Red light/green light: ask the children to do something e.g. run on the spot, do star jumps. With your back to the children ask them to start when you say green light.
   See if you can catch anyone moving when you have said red light
- Three-legged walk: obstacles can be added to make this more challenging
- The Hokey Cokey
- Zoom-erk: Sitting in a circle, the word "zoom" is passed around the circle quickly.

  When one person stops the action by saying "erk", the "zoom" reverses and is sent back the way it came



"The purpose of challenging activities is to encourage the child to take ageappropriate risks in order to foster feelings of competence and mastery.

These activities are mostly done cooperatively with the adults.

Challenging activities also help the children to accept structure, engagement and nurture that they may resist in more direct forms."

- Paper punch: hold a piece of newspaper stretched out and invite the child to punch through it. Praise his strength. Increase the challenge by adding additional layers of paper
- Balance a pillow/cushion on your head as you move around the room. How long can you balance it for? Increase the challenge by adding pillows
- Pop bubbles as quickly as possible using only one part of the body
- Keep a balloon in the air
- Balance on a stack of pillows
- Walk around balancing a beanbag on your head
- Jump to see how high you can reach and touch the wall
- Eat watermelon and then see who can spit the seeds the furthest or see how many the group can get into a container
- The group all hold hands in a circle and then tangle themselves up. Children have to give instructions to help them become untangled without breaking hands
- Have a water pistol fight or water pistol shooting contest with a target
- Feather blow: waft a feather from one end of the room to the other using a piece of card. Who can reach the other side first?

# SPECIAL TIME

# Giving your child ten minutes of your undivided attention every day



- Try to do special time every day.
- Ask your child what they want to do for the ten minutes. Let them choose anything, within reason.
- During the ten minutes, give the child your undivided attention.
- Turn the TV off, ignore the phone, don't try to do anything else (e.g. cook the dinner, do the ironing) at the same time.
- Have a nice time with your child and use this time to give your child lots of praise.
- Give your child lots of affection during these ten minutes give them hugs and kisses if they like that. If they don't like hugs and kisses, at least try to show some physical affection put an arm around their shoulder or touch them on the arm a few times.
- Let the child be in charge during these ten minutes. If they want to change the rules of the game that you are playing, that is fine. If they act silly or show off, let it pass. During these ten minutes, it is all about having a relaxed time. Don't criticise your child unless they actually do something dangerous.
- Don't use this time to teach your child there are plenty of other times for learning. These ten minutes are just about enjoying your time together.
- Try not to ask too many questions during these ten minutes.
   Asking questions stops your child's mind from relaxing and going with the flow. Questions are fine at any other time, but not in this special ten minutes.

## PRAISE

Praise nurtures your child's confidence and sense of self. By using praise, you're showing your child how to think and talk positively about themselves. You're helping your child learn how to recognise when they do well and feel proud of themselves.



"You are putting your toys away really nicely!"

"Good boy for doing as you were asked first time"

"Thank you for coming in on time!"

"Well done for going upstairs in the dark!"

"I really like it when you share your toys with Sam!"

"I'm really proud of you for going to school today!"

"Wow, what a wonderful job you've done on your homework!"

Being playful can be achieved by keeping the tone light and upbeat, smiling, ruffling a child's hair when walking past, playing hide'n'seek when they get in from school, or giving a quick hug for no specific reason. Praise can be positive when it is kept specific, short, low key or done with pizzazz – a pretend fanfare, whistle, or victory dance when they get their spellings right or remember to pick up their toys.

Adults should show the child that they love or like them especially when the child misbehaves. This helps to move the child from the damaging effects of shame to the healthy development of guilt. If you do lose your temper, apologise and reconnect with the child quickly afterwards.

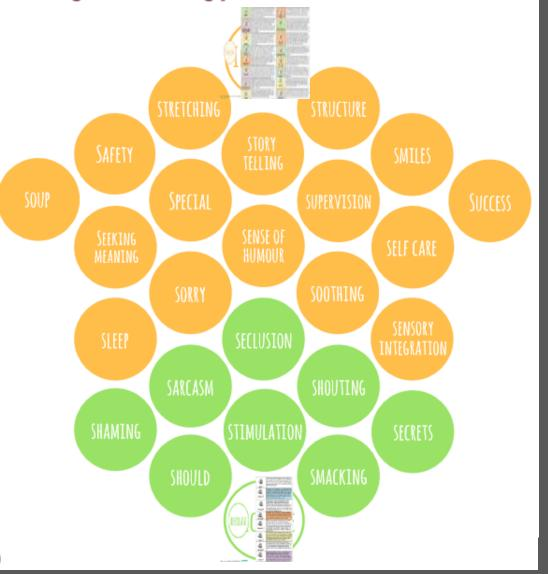
Accepting the child for who they are, not what they achieve is important for children. This does not mean that their behaviour has to be accepted! Remain calm and say something like, 'I can see you are upset about this. That doesn't mean you are allowed to hurt people.'

Being curious and wondering aloud about why the child is behaving in a certain way can be helpful. 'I wonder why you are shouting so much today', 'Isn't it amazing that you just remembered that (particular event) today,' can help a child reflect on their actions and is usually more effective in raising awareness than asking directly what's wrong. A child who has 'switched off' their feelings may not know what is bothering them, they may say something trivial, or withhold the information through lack of trust. Being curious, or making an educated guess (not assuming you know for sure), 'I'm thinking you might be worried about the spelling gala on Friday' can be an excellent way to open a discussion, in which you can listen attentively and not interrupt.

Empathy is the most important quality we can have when working with children. To understand the child's needs we must put ourselves into the child's shoes. It is important not only to feel empathy but to convey it to the child, 'I can see that this is hard for you', 'Your knee is really red, I bet it hurts.' Empathy allows the child to feel their feelings, not suppress them. It encourages the release of grief and rage which, if buried, can continue to cause emotional and behavioural problems. Adults should empathise with the child before putting disciplinary measures in place and while employing those measures (e.g., consequences). The adult must be genuinely empathic, not flippant or sarcastic

# DAN HUGHES' 24 S'S

A guide for raising your troubled or sensitive child



Safety ✓	Being physically present with a child and emotionally available to him helps to develop a secure base and builds attachment. It also provides effective discipline, helps the child develop skills and reduces shame by letting him know he is good to be with. It is important not to isolate the child or get angry, especially when he is distraught and /or behaving badly.
Structure, choice, routine, rituals√	Reduce the child's stress by structuring their activities and routines and making choices for them or by limiting choice to 'this or that one'. Be predictable by always accepting and validating a child's thoughts, feelings and behaviours, but surprising with the consequences you provide for misdemeanours. Re-attune quickly after any separation, discipline or dysregulation. Be directive and firm with instructions, while remaining attuned and empathetic to the child's difficulties.
Soothing√	A traumatised child who becomes distressed may be more likely to show rage or fear than to ask for comfort, so stay with the child and introduce soothing in tiny steps, remaining empathic when your care is rejected. Regularly soothing a child helps to coregulate their distress, teaches self-regulation and self-care. If it is not appropriate to hug, comfort verbally or send home a 'hug token' to parents.
Smiling ✓	This refers to the atmosphere of your home/school as much as the look on your face. The idea is to create a space where life feels good, where you focus on the positives, e.g. at an aggressive outburst try, "Listen to you! You really know how to show me you are angry." Keep your interactions playful and accepting.
Supervision√	Intensive supervision creates opportunities for a child to succeed, thereby reducing the child's shame response and emotional outbursts. Supervision means being with a child as if they were a toddler, structuring the environment, engaging in a playful way and helping to regulate the child's emotional response. Provide supervision that's a gift not a punishment.
Success/	Children with attachment issues often expect to fail. Help them succeed by matching your expectations to their developmental, not chronological age. If Sasha pinches her sister after sitting beside her for five minutes, practice sitting nicely for two minutes. Stay with her and appreciate how well she's doing. These children also find it hard to learn from routine mistakes. Reducing shame lets a child acknowledge, rather than deny, routine mistakes. Once acknowledged mistakes become learning opportunities.
Storytelling tone	Speaking with a tone of voice like that of telling a story tends to engage a child and hold his attention. He is also likely to be more receptive to your guidance than if you were to use a lecturing tone. Children pay little attention to lectures; they may comply verbally, but there is less true engagement. Ultimately, lectures have less influence on behaviour.
Sleep√	Getting to sleep and staying asleep may be difficult for a child because of fears associated with night-time, separation, the bedroom, the state of being less in control, and because there are few distractions in bed. Not getting enough sleep can seriously affect daytime performance and behaviour levels.

lso ne nes

Soup√



Seeking meaning





Sense of humour√





Sorry√

Sensory√

conflict less personally. It is often part of the repair of relationships and helps create good memories. Humour puts problems in perspective. As parents and carers we may need to stretch and modify our childrearing beliefs and practices to meet the individual needs of a child who has experienced trauma. The way our parents raised us or the way we have raised birth children may have been 'good enough', but is unlikely to match the level of intensive, specialised care a traumatised child requires.

Sorry is one of the most powerful words in your vocabulary. Apologising when you get it wrong increases your child's respect

be about having a shared sense of fun. Humour helps us all take

Accepting food and sharing family meals is a big part of accepting nurture and feeling like part of the family. Feeding your child gives

When you and your child begin to understand why they do certain

behaviours it can be easier to change those behaviours. Likewise, it is easier for them to accept your boundaries and consequences, when they understand you are motivated by a desire to care for them and not because you want to punish them. Explaining

boundaries to the child in terms like, "because you are worth it",

teaches them that they are worthy of care, reduces shame, makes

explicit your intentions, and supports your relationship with them. Every child needs to know they are amazing – it's what babies

learn from good enough birth parents. Your child needs to know that you feel this way about them, that by being your child they are unique, special and separate from every child who is not yours. Discover what is unique about your child and accept them for who

they are. This form of acceptance is much better than praise in building self-esteem. As Dan says, "Discover the song that is in

A sense of joy, playfulness and humour is connecting and repairing. Humour should never be directed at the child but should

their heart and sing it to them when they forget it."

them the message that they are cared for. In the past they may have been left hungry, fed inappropriately, or roared at to eat. Providing comfort food (for Dan its soup!) can mend a bad day.

for you, models repair and shows that everyone makes mistakes. It also teaches the child that they are important to you. Saying it and meaning it can help to calm the worst battles or prevent them taking place. Because sensory motor skills develop early in life, they can be compromised by neglect or abuse in infancy. An affected child may have difficulty regulating behaviour and emotions, paying

attention, or may have problems with co-ordination, balance, movement, pressure and touch. A sensory integration assessment can often help with all of these.

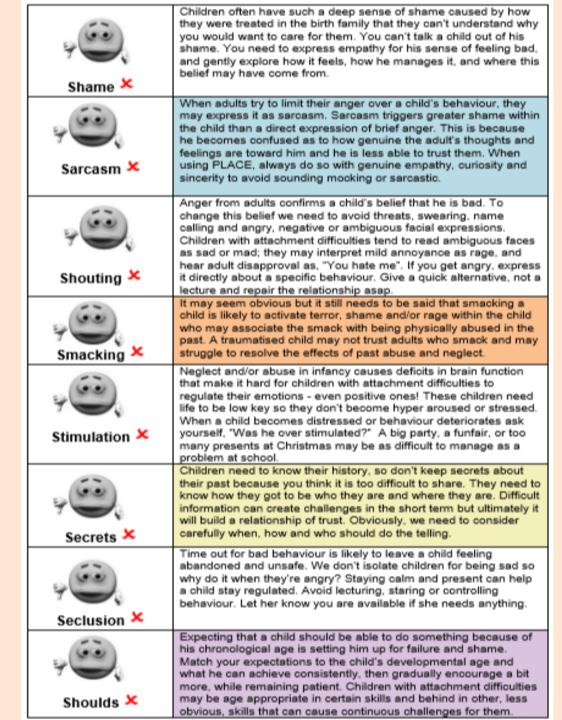


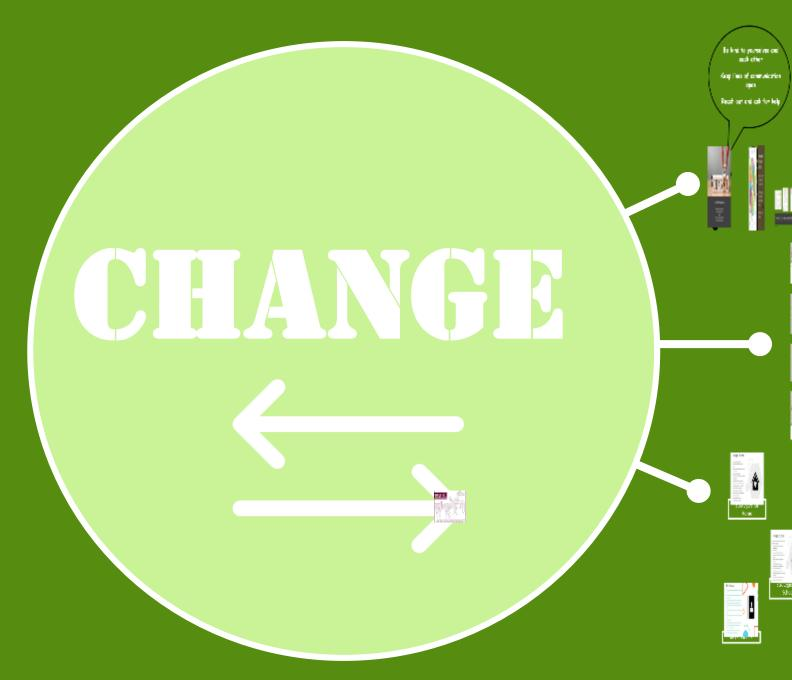
Caring for traumatised children is hard work and if we don't take care of ourselves we can have trouble regulating our emotions or feeling good about life. We need to protect ourselves and our adult relationships, participate in activities and spend time with people who help us feel good about life. Why? Because we're worth it!

Source: Scottish Attachment in Action (Dr Dan Hughes) - www.saia.org.uk

INCREASE







#### MANAGING CHANGE

Change can be good on bad. If depends on the person in and the situation.

Good or pad thangs requires an adjustment of some bind; this takes energy if the demands are too great, it. can drain you and create stress. Unmanaged stress can cause physical and emptional problems.

You may not be able to control the change itself, 50, the key to coping with change is to gain control of your adjusting your attitude toward change can help.

#### Call to 60 metric 3g - Police 15th report TV - disable 15th respective of the supplemental disable 15th report to a supplemental respective of the supplemental respective of the supplemental respective of the supplemental disable of the supplemental disa TRANSITION

glabel e a matematique la montre le de la complete del la complete de la complete del la complete de la complet

Jackson chest retellible and tillig mer den den film stocke sem ad promotoding and primoto-rial relation and all films on professional promotodine lead of the contract of the contract and a political and the contract of the contract and and a political

abandonment and threat.

NAME OF TAXABLE PARTY OF TAXABLE PARTY. Court Seath and the special continue of the seath of the court of the

Oil oren may be feeling friightenet

by the end and the start of the school year. The change of routine and the inevitable loss and separation may bring feelings of

#### MILITARY FAMILIES

Between 7-18 months, children develop the ability to discriminate between familiar and less familiar deep elant a special relationship between the infant and his primary caregiver forms.

Military of Idren have been found to show. attention needing behaviours when a parent/carer is deployed. Optimising support services to held. develop positive behavioural/attachment strategies will ensure families can develop secure. carenting attachments before, during and after dealegments.



# MANAGING CHANGE

Change can be good or bad. It depends on the person and the situation.

Good or bad change requires an adjustment of some kind; this takes energy. If the demands are too great, it can drain you and create stress. Unmanaged stress can cause physical and emotional problems.

You may not be able to control the change itself. So, the key to coping with change is to gain control of your response to it as much as possible. That's when adjusting your attitude



#### How to Deal With Unexpected Change

Acknowledge that change is the new normal Explore your feelings about the change Prepare for it
Rely on your support system or create one Give yourself grace as you move forward



# How to Cope when Things Feel Out of Your Control

Imagine what a role model or admired friend would do in the same situation.

Write down your thoughts. Stress can make us think negative thoughts about ourselves.

Talk to others about how you're feeling.

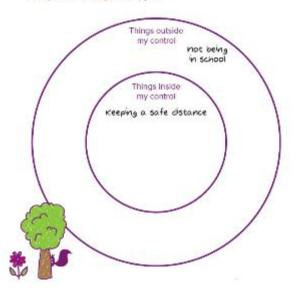
#### Some of the things that have changed are:



#### Inside/Outside of Your Control

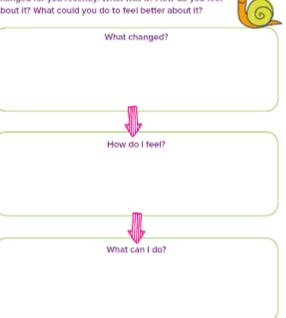
Think about the examples we've given you. Some of them you can do something about (they are in your control) and others you can't (they are outside of your control).

Add them to the circles below and think of some of your own ideas too. We've put in a few examples to help you.



#### Thinking about Change

When changes happen, sometimes we can do things to help us feel more positive. Think of something that has changed for you recently. What was it? How do you feel about it? What could you do to feel better about it?



Helping your child to manage change through COVID-19



- It's useful for adults to emotionally prepare themselves for the 'transition storm' that is
  about to begin. Put your seatbelt on and hold tight! The child needs you to be grounded.
- Remind yourself that the child's behaviour is a sign of their inside pain, and they need you
  to see through the behaviour to help them feel safe, secure and loved.
- Digging down past behaviours to the inside pain, can be hard and tiring work. Take good care of yourself and reach out to your support network for extra help.
- Remind yourself that punishments, withdrawal, consequences and shaming will make the transition harder for everyone.
- Help the child to see the storm coming too. Say "the end of the school year can be a tricky,
  I'm here to help you through it"
- Help the child name the feelings that they have no words for. Try "I wonder if your 'moving up day' feels pretty scary right now?" or "When things are different like this, I wonder if it makes you worry about being left behind?"
- Help make connections between their behaviour and their feelings, try "When you run away like that it makes me wonder if you don't know where to be to feel safe? You are safe right here".



Children feel fear in their body. Help the child's body to calm by:

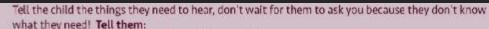
- Doing short bursts of physical activity (star jumps, wall push ups, walking, running) frequently
- Playfully ask them to breathe deeply in the mornings and evenings e.g. blow bubbles, blow away the feelings
- · Do body calming activities with them
- Use sensitive touch to let them know you are there. Touch can be a great calmer.



# TRANSITION

Children may be feeling frightened by the end and the start of the school year. The change of routine and the inevitable loss and separation may bring feelings of abandonment and threat.





- How much you care
- That you are not going anywhere
- That they are in your mind even when not in your class/not at home
- That they are safe and protected
- That they will not be taken away
- Tell them what is going to happen that day if the routine is different use pictures and 'steps' to prepare them.
- · Remind them throughout the day what is going to happen and when
- . Keep to as much of the usual routine as you can

Use 'transitional objects' to let them know that you are connected, even when apart. How about:

- As a parent, draw a little heart on your hand and the same heart on your child's hand as they go off to school.
- Give your child a special stone, or photo to hold on to at school that reminds them of you
- Teachers give the child a 'transition card' a piece of paper with a special message that they look after until you see them again.
- Let the child use their special teddies whenever they need to



#### Strategies for Home

Strategies for School

## MILITARY FAMILIES

Between 7-18 months, children develop the ability to discriminate between familiar and less familiar people and a special relationship between the infant and his primary caregiver forms.

Military children have been found to show attention needing behaviours when a parent/carer is deployed. Optimising support services to help develop positive behavioural/attachment strategies will ensure families can develop secure parenting attachments before, during and after deployments.

**Key Contacts** 

#### Strategies for Home

- Promoting the importance of education is key
- Ensure that school and key staff are aware when you are deployed
- Ensure children are prepared for when you are away from home for extended periods
- Attune, attend, and satisfy basic needs
- Provide a calm box this could include bubbles, tearing paper or popping bubble wrap
- Assist with regulation name the behaviour, match the behaviour, provide soothing or assist children in self-regulating
- Complete an activity together, bake, read, watch a video
- Model positive behaviours, for example sharing
- Teach children to play games, increasing social skills
- Give the opportunity for your child to practice independence
- Ensure children have time to talk
- Ensure consistent routines and boundaries
- If required, seek help if you are not coping



#### Strategies for School

It may be worth checking with school to see if they can carry out some of the following strategies:

- Dedicating a key adult to support discussions via groups or independent sessions
- ELSA support sessions
- Actively support practicing relative dependency for the child
- Give responsibility to the child, for example a special job they can be involved in
- Create a safe space/secure base a child can go if they feel overwhelmed
- Give children the opportunity to build relationships
- Transition to new schools enable peer to peer friendships
- Assess curricular gaps when they move schools
- Encourage wellbeing support when a parent is deployed
- Offer spaces to connect with other children from military families and support workers
- Help to keep in touch with a deployed parent via mail or Ebluey
- Support parents before/during and after deployment



#### **Key Contacts**

- <a href="https://www.gov.uk/government/groups/the-childrens-education-advisory-service-ceas">https://www.gov.uk/government/groups/the-childrens-education-advisory-service-ceas</a>
- https://www.ssafa.org.uk/get-help/mental-wellbeing/dealing-with-mental-healthchallenges-and-stress
- https://www.army.mod.uk/people/support-well/the-army-welfare-service-aws/
- <a href="https://www.royalvoluntaryservice.org.uk/our-services/advice-and-support">https://www.royalvoluntaryservice.org.uk/our-services/advice-and-support</a>
- https://www.royalnavy.mod.uk/careers/royal-marines/what-do-i-get/support-your-family
- https://www.rafbf.org/about-us/useful-links-and-resources/welfare-and-wellbeingsupport
- https://www.winchester.ac.uk/collaboration/widening-participation/military-servicechildren/
- http://mkcheroes.co.uk/
- <a href="https://www.britishlegion.org.uk/get-support/physical-and-mental-wellbeing">https://www.britishlegion.org.uk/get-support/physical-and-mental-wellbeing</a>
- https://www.ssafa.org.uk/get-help/disability-support/additional-needs-and-disability-support/fandf-membership-form
- https://www.army.mod.uk/people/support-well/army-parents-network/
- https://aldershothive.blogspot.com/search/label/Education



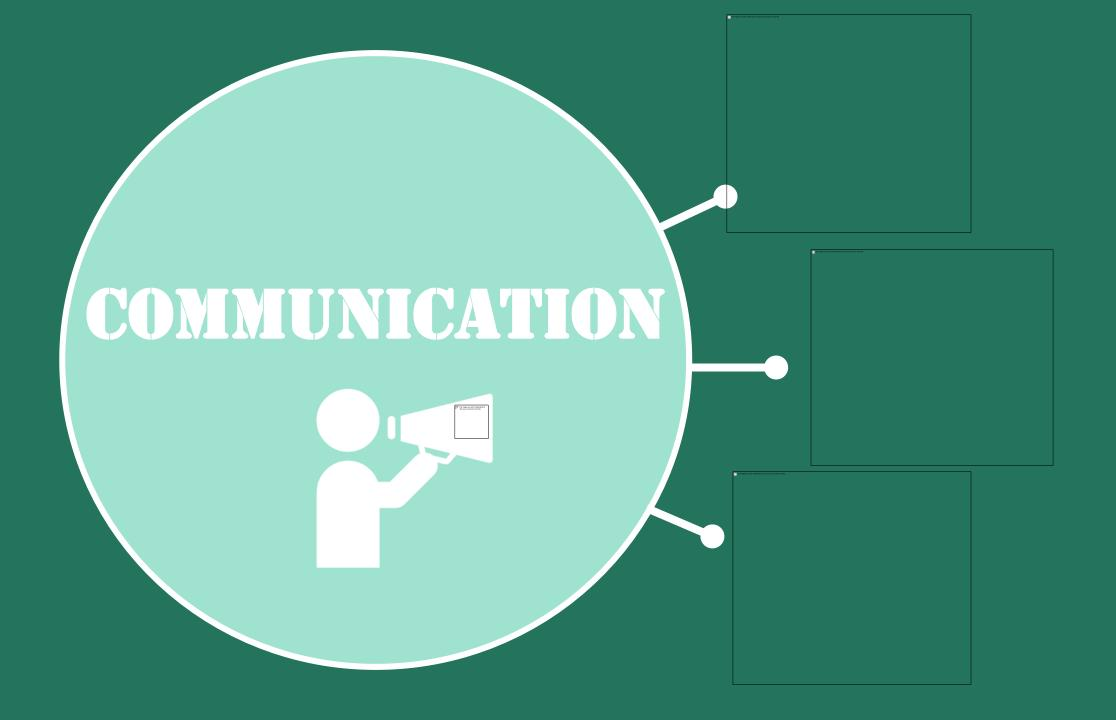
# What if...

Beacon House

Source: Beacon House (Therapeutic Services & Trauma Team www.beaconhouse.ora.uk



...we are curious about behaviour?



Would you rather be happy, or right?

Think of ways and ideas to resolve the problem.

Keep the conversations going, do not walk away

Look at alternatives

Do not keep dragging up the past or referring to it

You do not always have to agree

Talk when calm and not angry

Listening is not obeying

This is not about winning an argument

CONFLICT MANAGEMENT Be easy and open to talk to

Do not name call

Change begins with you

Respect each other

Sometimes we must have awkward conversations to resolve the issue

Show that you are listening.

Separate the problem from the person

When things become too overwhelming for our children, we as adults, need to adopt our vital relational functions.

#### Vital Relational Functions

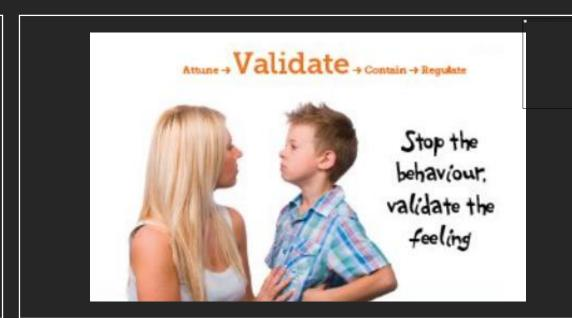
Attunement- Showing you can catch how they feel through facial expressions, body language, gesture and noises, mmm, oh, aah Validation- Validate their perspective- I can see you are upset, angry, scared.

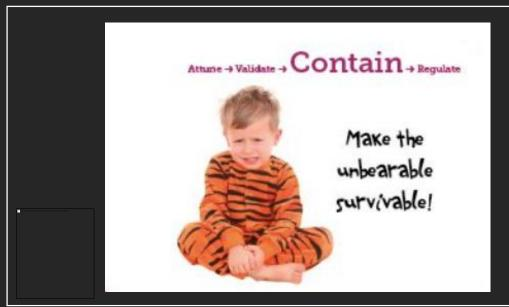
<u>Containment</u>- Make their deep distress, raging anger, or painful sorrow a survivable experience. Be near, hold their hand, put your hand on their shoulder.

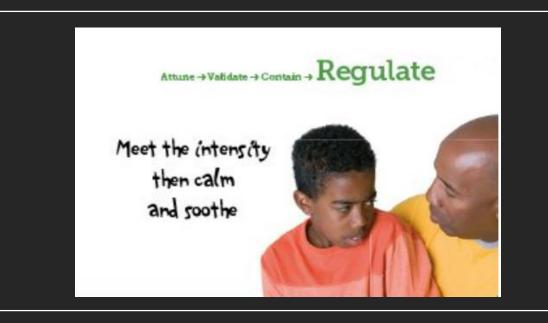
<u>Soothe/Calm-</u> Teach them to calm themselves down, this will take lots of practice. Breathe with them.

Regulate- Helping the child regulate their emotions by naming what they are feeling 'naming is taming.'









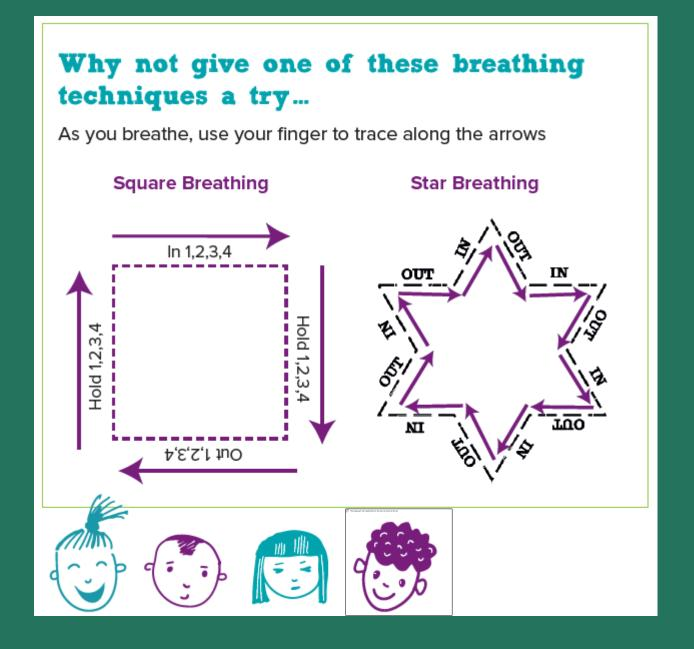
- 1. I can see that you're hurting. That's an awful feeling.
- 2. Thank you for sharing that with me. My heart hurts for you.
- 3. I know you're really angry with me—I'm glad you are honest with me.
  - 4. I've felt that way too.
- 5. Can I rub your back or just sit with you while you sort out these big feelings?
  - 6. You're having a really tough day. I get it.
    - 7. Sometimes I feel \_\_\_\_ when...
- 8. I know you're upset it didn't work out. But you did your very best, and I'm proud of you.
  - 9. That makes sense. I'd feel that way too.
  - 10. It sounds like you've had quite a day!
    - 11. I'd be disappointed too.
- 12. Friendships can be so hard! I remember struggling with these problems at playtime too.
- 13. You know, I do the same thing sometimes! It's so hard for me to make the right choice.
  - 14. I think I hurt your feelings. Can we talk about it?
    - 15. It must be tempting to give up...
    - 16. We're both struggling right now, aren't we?
  - 17. Do you want to hear about my worst day at school, too?
    - 18. This is hard to talk about it, isn't it?
  - 19. I don't know what you should do, but I'm always in your corner.
    - 20. It's brave of you to talk honestly with me.

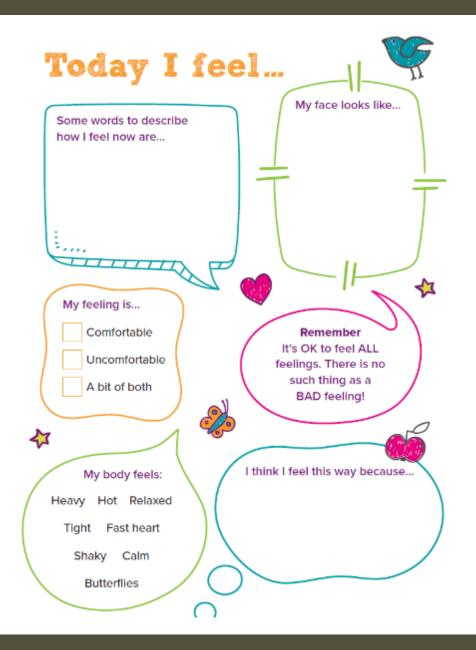


### FEELINGS

Feelings are signals in our body and it is important that we listen to them as they give us clues about what is going on around us. We need to teach our children that we all have feelings and these feelings are ok.

The following slides include strategies to help children understand their feelings...




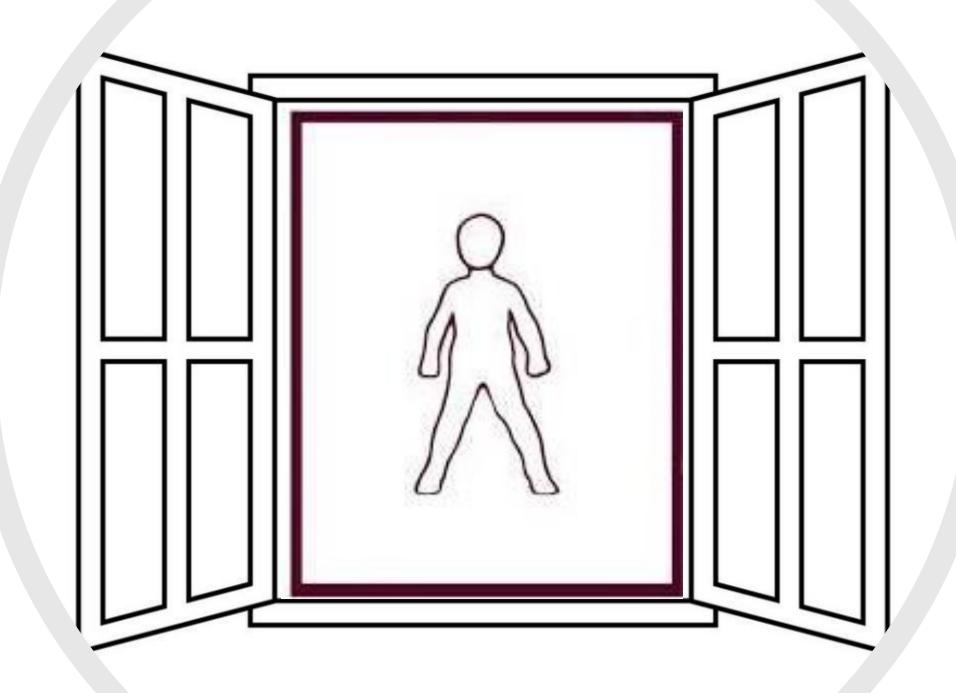


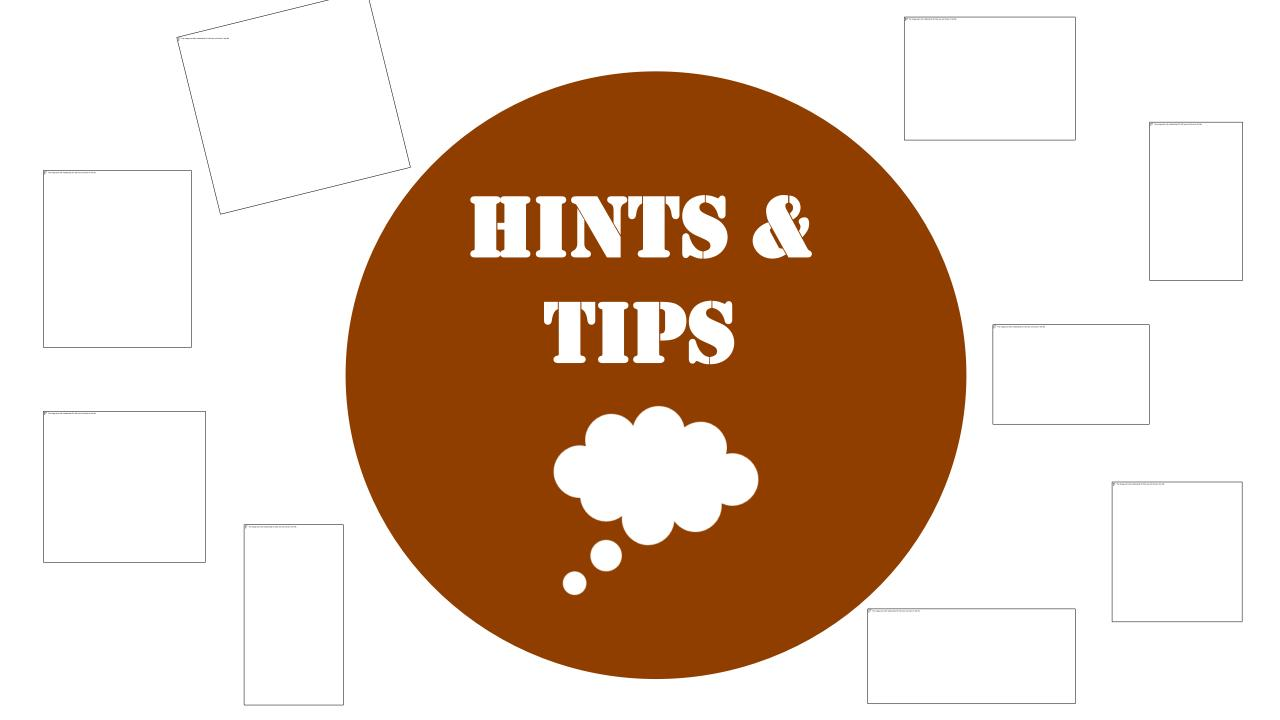
#### Wall of Worries



We all feel worried sometimes, lots of different things can make us feel worried. If something is worrying you, write it down on a brick on your wall. Is there someone you can share your worry with?







#### Thank you, not please

Really important this one! Say please too often and it may sound like you are pleading!

"Childs name...Instruction...Thank you"

(Tia refuses to put her toys away) "Tia, toys in the box, thank you."

(Tom refuses to put his trousers on) "Tom, trousers on, thank you."

(Mark is jumping up and down on the seat) "Mark, bottom on the seat, thank you."






Confidently give the instruction, then walk away with the expectation that your child will comply.

"I can see you're not wanting to tidy up."

"I wonder if you're struggling to eat your vegetables."

"Wow, this is really hard for you to come off the iPad."

"Tell me if I'm wrong but I imagine you felt sad that we didn't go for ice cream."



# Don't lose face

The 'ask permission before doing'

With impulsive children it can be hard initially to stop them doing the things they want to do. In these situations, e.g. when Katie goes to run off to get something from another aisle whilst shopping, it may be worth trialing this strategy:

"Katie, hold my hand/trolley thank you. You need to use your words to tell me what you want." When Katie uses her words, the adult says, "Yes, thank you for asking" and then, "go and look for the item."

Initially, (where appropriate) try to say 'yes' as much as possible so that the child gets used to the idea that asking permission gets them what they want.

This is one step towards regulating impulses, in that it can be used to bridge the gap between saying 'no' outright (and then the child doing it anyway), to 'yes' but only with permission. If used carefully, this can prevent the adult losing face.





# Use conditioner

Using the phrase "when...then..."

"When I have finished in this shop, then we can go home"

"When you have brushed your teeth, then we can have a story"

"When you have finished the last sentence, then you can have 30 minutes on your device"



### Nice and nice

Child reluctant to carry out adult instruction

"Are you going to use the spoon or fork to eat your dinner?"

"Are you going to wear your pink tights or your white tights?"

"Are you going to do your homework with a pen or pencil?"

"Are you going to tidy up your toys with your monster hands or crab hands?"

Giving the child a win-win choice


## Nice and nasty

Using a matter of fact, controlled calm voice

"Either it's finished/tidied now, or it will have to be later instead of us going to the park"

"You need to come off your 'device' now or you won't be able to use it tomorrow"

"Your toys need to go away now or during TV time."



# Never say no



Sometimes we have to say "No" but for other times, try this...
"Yes, as soon as you have..."

"I want Noura to come around and play today!" "Yes, she can come round, although not today. She can come on..."

"Can I go on the iPad?" "Yes, as soon as you've finished tidying away the game you have just been playing with!"

"Can I have a biscuit?" "Yes, as soon as you have finished your sandwich."

# Ear shotting



Speaking aloud within the child's ear shot.

This technique can be used in a variety of ways. The adult speaks out loud to another adult or child in the room within the child's ear shot.

"Wow, I'm so proud of Ahmed this morning helping me with the breakfast dishes. When he's finished putting his toys away, I'm wondering if he would like to bake some cakes?"

"Dad, I think Archie can do his homework if he reads it carefully, but I'm wondering if he would like one of us to help?"

"Charlie (brother), I can see that Sarah's cheeks are very red, I'm wondering if she's cross you took the toy away from her?"



Frame instructions positively.

# Don't say don't

We often (unintentionally) give children ideas of what to do when we are trying to get them to stop doing something.

"Walking down the stairs Ali, thank you", rather than, "Don't jump!"

(Waiting to go out the front door) "Remember we walk together."

"Put that down Olivia, thank you" rather than, "don't throw that"

# INFORMATION DIRECTORY



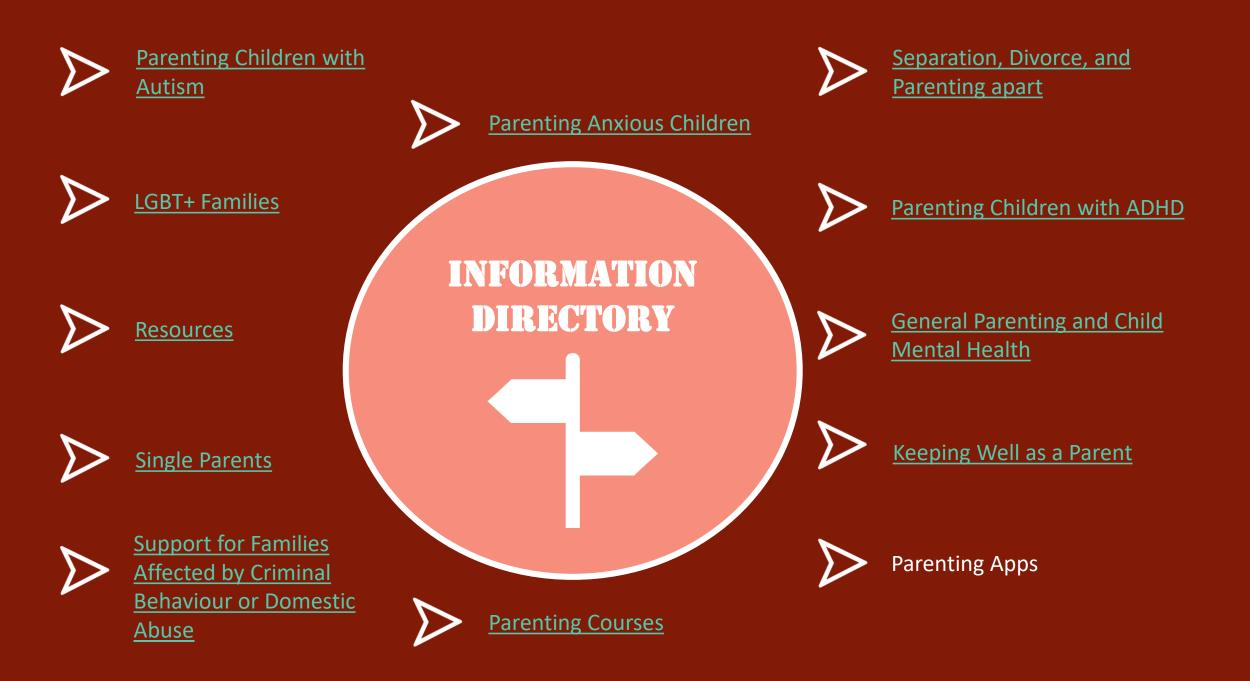
Look for this symbol for websites with sections suitable for children and young people. Remember to check the appropriateness of each site to your child as many are aimed at older children and teenagers.



Sites with this symbol have a dedicated parent helpline.

Control + Click the link on the following slide to jump to relevant sections







#### Voices in the Middle



#### Resolution



#### **NSPCC**

You might be interested in:





You might be

Separation, Divorce, and **Parenting Apart** 



#### Family Lives





pictures to

explore the

web pages



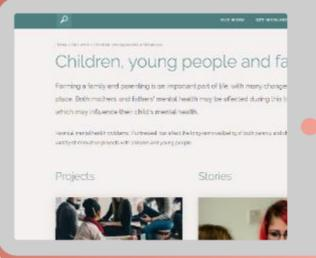
#### **Young Minds**

https://youngminds.org.uk/findhelp/for-parents/parents-guide-tosupport-a-z/parents-guide-to-suppor anxiety/



**Anxiety UK** 

nttps://www.anxietyuk.org.uk/get-help/support-forchildren-young-people/ Parenting Anxious Children




## The Mental Health Foundation

https://www.mentalhealth.org.uk/our-work/childrenyoung-people-and-families




#### **CAMHS**

https://hampshirecamhs.nhs.uk/help/parentscarers/anxiety-professionals/ You might be interested in:



https://www.mentalhealt .org.uk/sites/default/files anxious\_child.pdf



Via the CAMHS Anxiety page





#### **ADHD** Foundation



#### **CAMHS**



#### **ADDitude**

One of the only Americanbased sites listed so worth noting if looking for support available, but it has a good free webinars and resources section.



#### The UK ADHD Partnership

Click the pictures to explore the web pages



**Parenting** Children with **ADHD** 









Parenting Children with Autism

#### The Autism Trust

https://www.theautismtrust.org.uk/





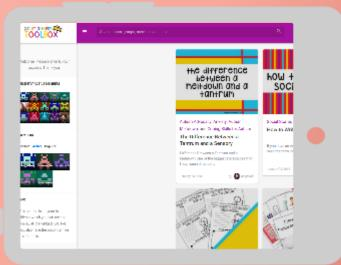
Autism Education Trust https://www.autismeducationtrust.org.uk/



#### **CAMHS**

https://hampshirecamhs.nhs.uk/help/parents carers/autistic-spectrum-condition/

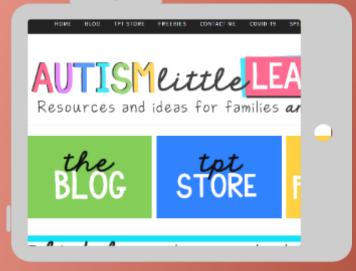


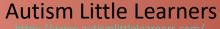


Your Autism Toolbox

https://yourautismtoolbox.com/









#### **Ambitious about Autism**

https://familylives.org.uk/advice/divorce-andseparation/shared-parenting-and-contact/what-is-shared parenting/





Anna Freud
National Contro for
Children and Familie

We've produced a series of expert podcasts to help and manage child and family mental health.

The cones, Child ha films, is presented by BBC Radio & presenter Claudia Halpisode, she discusses on important issue in child and family mental health who or parent.

If you have discalled non-essential cookies no this website, you may not be able full you can still access the podcasts on our Marces channel and

About us Early Years Schools and calleges, Mental health professionals. Training

Considerational Contestilla Nova Suppo-

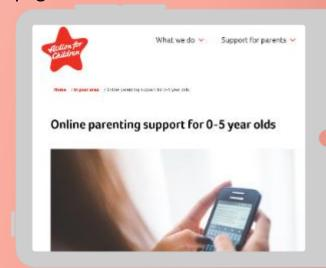
#### Anna Freud

https://www.annafreud.org/parents-andcarers/child-in-mind/



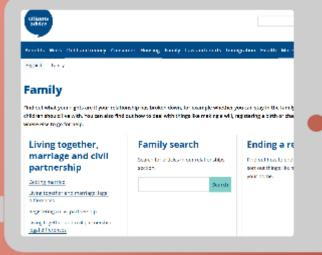
#### **Family Lives**

https://www.familylives.org.uk/



#### Action for Children

nttps://www.actionforchildren.org.uk/in-yourarea/services/online-parenting-support-for-0-5year-olds/



#### Citizen's Advice

https://www.citizensadvice.org.uk/family/



#### **Hampshire Youth Access**

https://hampshireyouthaccess.org.uk/











#### Mind Moose

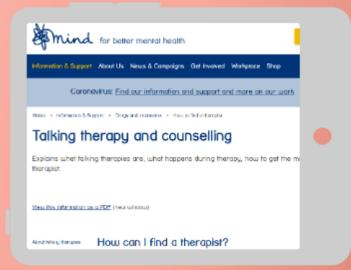
https://www.mindmoose.co.uk/parents/



#### **Carol Gray Social Stories**

nttps://caroigraysociaistories.com/caroisclub/?fbclid=lwAR3tLoio6cs0vBgaF6643UlNIKpQymw996pia AnOepSfzgaJWhuFOJ2ORX8





#### Mind

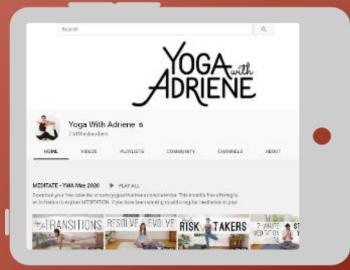
https://www.mind.org.uk/informationsupport/drugs-and-treatments/talking-therapy-andcounselling/how-to-find-a-therapist/





#### Mindful

https://www.mindful.org/meditation/mind ulness-getting-started/



Yoga with Adriene

https://www.youtube.com/user/yogawithadriene



Single Parents

We come to Single Parents or just the tarent of the state of the single parents.

We come to Single Parents or just the tarent of the single parents or just the tarent of the single parents.

We come to Single Parents or just the tarent of the single parents or just the tarent of the single parents.

District for single parents.

Dist

SingleParents.org.uk

http://www.singleparents.org.uk/









https://www.fflag.org.uk/portfol
io-item/gav-lesbian-parenting/



#### Stonewall

https://www.stonewall.org.uk/parenting-rights





#### Gingerbread

https://www.gingerbread.org.uk/ir formation/lgbt-single-parents/

Specific LGBT+ advice for single parents.



#### Mermaids UK

https://mermaidsuk.org.uk/
Supporting transgender, non-binary and gender diverse children, young people and their families.




Click the pictures to explore the web pages

Families Affected
by Criminal
Behaviour or
Domestic Abuse

Click the pictures to explore the web pages



The You Trust



#### Hampshire Domestic Abuse Services

https://www.hants.gov.uk/social careandhealth/domesticabuse

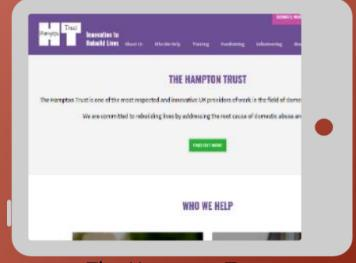


NICCO https://www.nicco.org.uk/



#### The Freedom Programme

https://www.freedomprogramme.co.uk/



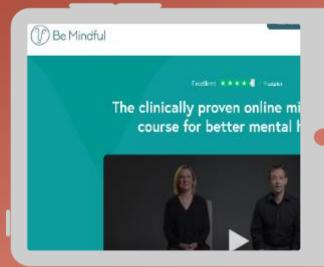
The Hampton Trust <a href="https://www.hamptontrust.org.uk/">https://www.hamptontrust.org.uk/</a>

Offers an online course that can be done from your own home for both victims and perpetrators of domestic abuse.



**Surrey Adult Learning** 

https://adultlearning.surreycc.gov.uk/Page/ProspectusList?search\_DESCRIPTION\_operator=Contains&search\_DESCRIPTION\_type=String&search\_DESCRIPTION\_value=parenting



Be Mindful

A big range of free courses run via Zoom including cooking for your family and play based courses on The Hungry Caterpillar and The

Courses for Parenting or Wellbeing

An online CBT based course for adults to support stress, anxiety and depression, and increase wellbeing.

FEES APPLY (£30 at time of writing)



Our Place

https://inourplace.co.uk/

An online parenting course for parents of children of all ages from antenatal onwards.

Offered free for Hampshire and Surrey parents at the time of writing.

Apply the access code 'PARENTING' however if you live in Surrey, you will need to use the code ACORN.



Two online training courses available:
Promote Your Child's Self-Esteem and Supporting Your Dysregulated Child Between 1-4 hours FEES APPLY (£10-30 at time of writing)

**Beacon House** 

https://beaconhouse.org.uk/training/



Search the name in your app store to find the app



Mood Panda



Chill Panda

Available on Apple devices or Nintendo Switch.

Play your way to a calmer day!

Uses heart rate and calming activities to promote wellbeing in children.



An app designed for 10-18 year olds that is based on CBT principles and also provide a mood tracker and top tips.



A science-based approach to improving happiness and wellbeing for adults.



#### Ollee

Currently only a web app Ollee is a 'digital friend' to help children reflect on how they feel.

#### Other Apps for family organisation and co-parenting:





